EVERLIGHT EVERLIGHT ELECTRONICS CO.,LTD.

Technical Data Sheet

Infrared Remote-control Receiver Module

Features

- High shielding against electric field disturbance.
- Circular lens to improve the receive characteristic.
- Line-up for various center carrier frequencies.
- Low voltage and low power consumption.
- High immunity against ambient light.
- Photodiode with integrated circuit.
- TTL and CMOS compatibility.
- Long reception distance.
- High sensitivity.
- Side-received SMD.

Descriptions

The device is a miniature SMD type infrared remote control system receiver which has been developed and designed by utilizing the most updated IC technology. The PIN diode and preamplifier are assembled on PCB, the epoxy package is designed as an IR filter. The demodulated output signal can directly be decoded by a microprocessor. The main benefit is the reliable function even in disturbed ambient and the protection against uncontrolled output pulses.

Applications

- 1. Optical switch
- 2. Light detecting portion of remote control
- AV instruments such as Audio, TV, VCR, CD, MD, etc.
- Home appliances such as Air-conditioner, Fan, etc.
- The other equipments with wireless remote control.
- CATV set top boxes
- Multi-media Equipment

Device Selection Guide

PART	MATERIAL	COLOR
Chip	Silicon	
Package	Ероху	Black
Metal case	Tinplate	Silver white

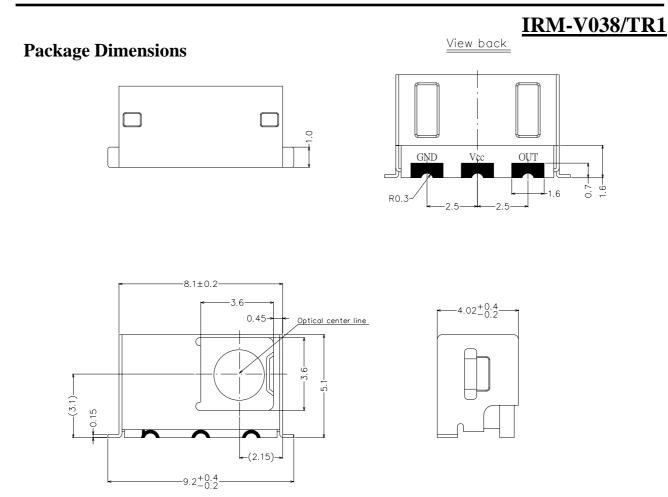
http://www.everlight.com Prepared date : 6-23-2004

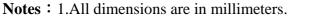




Rev 1.0 Page: 1 of 10 Prepared by : David Huang



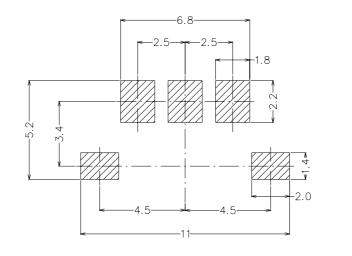




2.Tolerances unless dimensions ± 0.3 mm.

Soldering patterns

The following soldering patterns are recommended for reflow-soldering :



Unit: mm

Everlight Electronics Co., Ltd. Device No : DMO-038-271 http:\\www.everlight.com Prepared date : 6-23-2004 Rev 1.0 Page: 2 of 10 Prepared by : David Huang EVERLIGHT

IRM-V038/TR1

Absolute Maximum Ratings (Ta=25°C)

Parameter	Symbol	Rating	Unit	Notice
Supply Voltage	Vcc	0~6	V	
Operating Temperature	Topr	-25 ~ +85	°C	
Storage Temperature	Tstg	-40 ~ +85	°C	

Recommended Operating Condition

Supply Voltage Rating: Vcc 2.7V to 5.5V

Electro-Optical Characteristics (Ta=25°C, and Vcc=3.0V)

Parameter	Symbol	MIN.	TYP.	MAX.	Unit	Condition	
Supply Current	Icc			1.2	mA	No signal input	
B.P.F Center Frequency	Fo		38		KHz		
Peak Wavelength	λp		940		nm		
Reception Distance	L ₀	10			m		
	L ₄₅	5					
Half Angle(Horizontal)	Θ_{h}		45		deg	At the ray axis *1	
Half Angle(Vertical)	Θ_{v}		45		deg		
High Level Pulse Width	$T_{\rm H}$	400		800	μ s	At the ray axis	
Low Level Pulse Width	T_{L}	400		800	μs	*2	
High Level Output Voltage	V _H	2.7			V		
Low Level Output Voltage	VL		0.2	0.5	V		

Notes:

- *1 : The ray receiving surface at a vertex and relation to the ray axis in the range of $\theta = 0^{\circ}$ and $\theta = 45^{\circ}$.
- *2 : A range from 30cm to the arrival distance. Average value of 50 pulses.

IRM-V038/TR1

Test Method :

The specified electro-optical characteristics is satisfied under the following Conditions at the controllable distance.

^①Measurement place

ERLIGH

A place that is nothing of extreme light reflected in the room.

②External light

Project the light of ordinary white fluorescent lamps which are not high Frequency lamps and must be less then 10 Lux at the module surface.

 $(\text{Ee} \leq 10 \text{Lux})$

③Standard transmitter

A transmitter whose output is so adjusted as to **Vo=400mVp-p** and the output Wave form shown in Fig.-1.According to the measurement method shown in Fig.-2 the standard transmitter is specified.

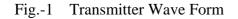
However, the infrared photodiode to be used for the transmitter should be

 $\lambda p=940$ nm, $\Delta \lambda = 50$ nm. Also, photodiode is used of PD438B(Vr=5V).

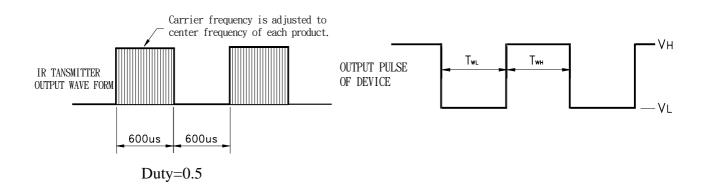
(Standard light / Light source temperature 2856°K).

Measuring system

According to the measuring system shown in Fig.-3



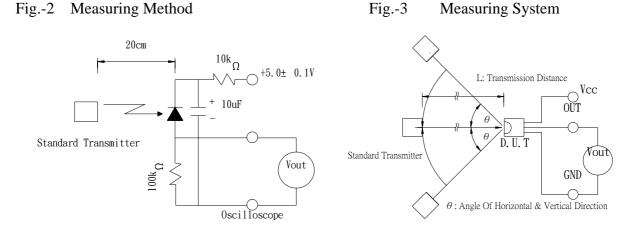
D.U.T output Pulse

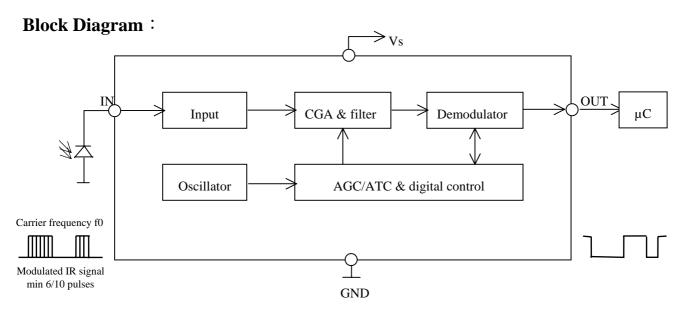


Everlight Electronics Co., Ltd. Device No : DMO-038-271

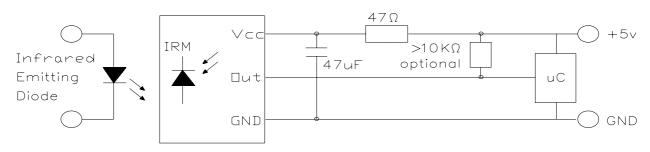
EVERLIGHT EVERLIGHT ELECTRONICS CO.,LTD.

IRM-V038/TR1





Application Circuit :



RC Filter should be connected closely between Vcc pin and GND pin.

Everlight Electronics Co., Ltd. Device No : DMO-038-271

Direction

100

90

80

70

60

50

40

30

20

10

0

-60

-40

IRM-V038/TR1

Typical Electro-Optical Characteristics Curves Fig.-4 Relative Spectral Sensitivity vs. Fig.-5 Relative Transmission Distance vs. Wavelength 100 $\langle \rangle$ $\langle \cdot \rangle$ 90 Distance Relative Responsitibity 80 70 60 Transmission 50 40 30 20 10 Relative 0 700 800 900 1000 1100 600 Wavelength (nm)

ÆRLIGHT

Fig.-6 Output Pulse Length vs. Arrival Distance Fig.-7 Arrival Distance vs. Supply Voltage

-20

Angle

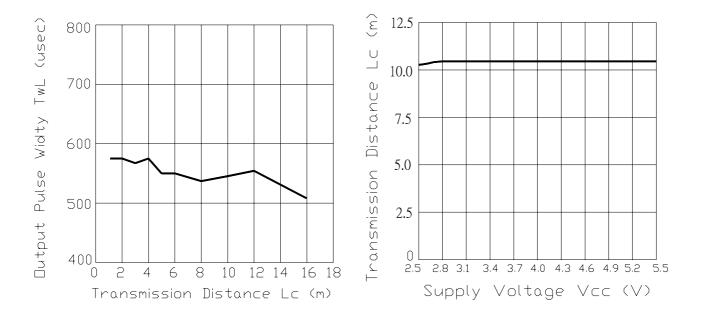
0

20

 θ (deg)

40

60



Everlight Electronics Co., Ltd. Device No: DMO-038-271

http://www.everlight.com Prepared date : 6-23-2004

Page: 6 of 10 Rev 1.0 Prepared by : David Huang

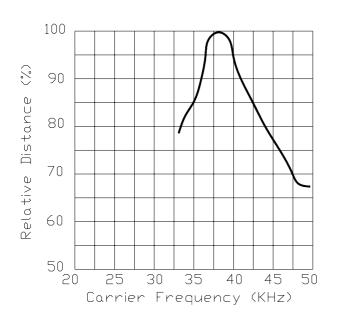
IRM-V038/TR1

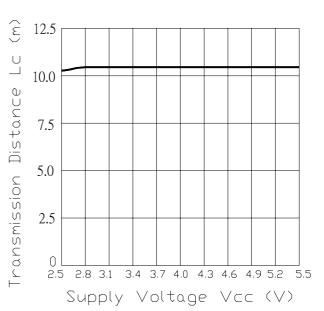
Typical Electro-Optical Characteristics Curves

Fig.-8 Relative Transmission Distance vs. Center Carrier Frequency

EVERLIGHT

Fig.-9 Arrival Distance vs. Ambient Temperature





IRM-V038/TR1

Reliability Test Item And Condition

The reliability of products shall be satisfied with items listed below. Confidence level : 90%

LTPD: 10%

EVERLIGHT

Test Items	Test Conditions	Failure Judgement Criteria	Samples(n) Defective(c)
Temperature cycle	1 cycle : -25°C ←→ +85°C (30min)(5min)(30min) 300 cycle test		n=22,c=0
High temperature test	Temp∶+85°C Vcc∶6V 1000hrs	$egin{array}{llllllllllllllllllllllllllllllllllll$	n=22,c=0
Low temperature storage	Temp∶-40°C 1000hrs	L: Lower specification limit	n=22,c=0
High temperature High humidity	Ta∶85℃,RH∶85% 1000hrs		n=22,c=0

IRM-V038/TR1

Recommended method of storage

RLIGH

Dry box storage is recommended as soon as the aluminum bag has been opened prevent moisture absorption. The following conditions should be observed, if dry boxes are not available:

• Storage temperature 10° C to 30° C

• Storage humidity $\leq 60\%$ RH max.

After more than 72 hours under these conditions moisture content will be too high for Reflow soldering:

In case of moisture absorption, the devices will recover to former condition by drying under the following condition:

192 hours at $40^{\circ}C + 5^{\circ}C / -0^{\circ}C$ and 5% RH (dry air / nitrogen) or 96 hours at $60^{\circ}C + 5^{\circ}C$ and < 5% RH for all device containers or 24 hours at $125^{\circ}C + 5^{\circ}C$ not suitable for reel or tubes.

ESD Precaution

Proper storage and handing procedures should be followed to prevent ESD damage to the devices especially when they are removed from the Anti-static bag. Electro-Static Sensitive Devices warning labels are on the packing.

IRM-V038/TR1


Packing Quantity Specification

1. 1000 PCS/1 Reel

ERLIGH

2. 4 Reel /1Carton

Label Form Specification



CPN: Customer's Production Number P/N : Production Number QTY: Packing Quantity CAT: Ranks HUE: Peak Wavelength REF: Reference LOT No: Lot Number MADE IN TAIWAN: Production Place

Notes

- 1. Above specification may be changed without notice. EVERLIGHT will reserve authority on material change for above specification.
- 2. When using this product, please observe the absolute maximum ratings and the instructions for using outlined in these specification sheets. EVERLIGHT assumes no responsibility for any damage resulting from use of the product which does not comply with the absolute maximum ratings and the instructions included in these specification sheets.
- 3. These specification sheets include materials protected under copyright of EVERLIGHT corporation. Please don't reproduce or cause anyone to reproduce them without EVERLIGHT's consent.

EVERLIGHT ELECTRONICS CO., LTD. Office: No 25, Lane 76, Sec 3, Chung Yang Rd, Tucheng, Taipei 236, Taiwan, R.O.C *Tel:* 886-2-2267-2000, 2267-9936 *Fax:* 886-2267-6244, 2267-6189, 2267-6306 *http:*\\www.everlight.com

Everlight Electronics Co., Ltd. Device No : DMO-038-271 http://www.everlight.com Prepared date : 6-23-2004 Rev 1.0 Page: 10 of 10 Prepared by : David Huang